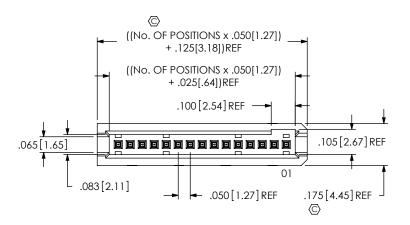
REVISION W

NOTES:

- 1. © REPRESENTS A CRITICAL DIMENSION
- 2. MINIMUM PUSHOUT FORCE TO BE 16 OZ FOR TERMINALS, 12 OZ FOR WELD TABS, AND 8 OZ FOR LOCKING CLIPS.
 - 3. MEASURED FROM BEND.
 - 4. .003[.08] MAXIMUM TERMINAL BURR.
 - 5. .005 MAXIMUM HEIGHT VARIATION BETWEEN ANY TWO PINS
 - 6. DUE TO THE HIGH AMOUNT OF INSERTION FORCE NEEDED, THE -LC OPTION IS NOT COMPATIBLE WITH AUTO PLACEMENT. SAMTEC RECOMMENDS MANUAL PLACEMENT FOR ALL ASSEMBLIES WITH THE -LC OPTION.



DO NOT SCALE FROM THIS PRINT

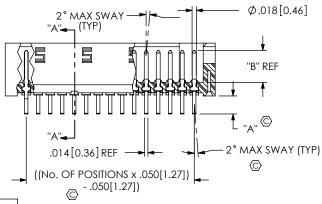


TABLE 1			
ALLOWABLE COPLANARITY			
POSITIONS			
-03 THRU -29	.004 MAX		
-030 THRU -39	.006 MAX		
-40 THRU -50	XAM 800.		

FIGURE 1 (TFM-115-01-X-S-XX SHOWN)

TABLE 2				
LEAD STYLE	BODY	"A"	"B"	"C"
-01	TFM-XX-S-XX-XX	0.075 [1.91]	0.133 [3.38]	0.4285 [10.884]
-02	TFM-XX-S-XX-XX	N/A	0.133 [3.38]	0.4285 [10.884]
-03	TFM-XX-S-XX-XX	0.109 [2.77]	0.140 [3.56]	0.644 [16.36]

No OF POSITIONS -

TFM-1XX-XX-X-S-XX

ALL POSITIONS AVAILABLE -03 THRU -50

LEAD STYLE

-01: T-1R16-01-X-2 THROUGH HOLE -02: T-1R16-01-X-2 SURFACE MOUNT *-03: T-1R16-10-X THROUGH HOLE

PLATING SPECIFICATIONS

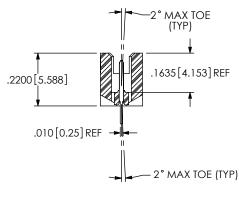
- -S: SELECTIVE (USE T-1R16-XX-S-XX)
- -F: FLASHED GÖLD (USE T-1R16-XX-F-XX)
- -P: GOLD FLASHED PALLADIUM NICKEL (USE T-1R16-XX-P-XX)
- -L: LIGHT GOLD (USE T-1R16-XX-L-XX)

OPTION

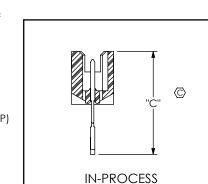
- -A: ALIGNMENT PIN (USE TFM-XX-S-01-A)
- (NOT AVAILABLE WITH -WT OPTION)
 (SEE FIG. 5 SHEET 2)
 -LC: LOCKING CLIP (USE LC-05-TM)
 (NOT AVAILABLE WITH -WT OPTION) (SEE FIG. 7 SHEET 3) (SEE NOTE 6)
 -P: PICK AND PLACE PAD (USE PPP-15)
- (SEE FIG. 6 SHEET 2)
- (NOT AVAILABLE -03, -04 & -05 POSITIONS)
 -K: POLYIMIDE FILM (SEE FIG. 3 SHEET 2) (USE K-500-300)
- -WT: WELD TABS (USE WT-25-07-T)
 - (SEE FIG. 4 SHEET 2) AVAILABLE ON -05 THRU -30 POS ONLY) NOT AVAILABLE WITH
- -A OR -LC OPTIONS) -TR: TAPE & REEL
- (SEE SHEET 3, TAPE AND REEL VIEW)
- ** -Sn: SOLDER NAIL (USE WT-27-03) (NOT AVAILABLE WITH -A. -LC. OR -WT OPTIONS) (SEE FIG. 8 SHEET 3)

BODY SPECIFICATION -S: SINGLE ROW (USE TFM-XX-S-XX-XX)

- * NOT RELEASED FOR PRODUCTION
- ** NOT TOOLED







UNLESS OTHERWISE SPECIFIED,	
DIMENSIONS ARE IN INCHES.	THIS DO
TOLFRANCES ARE:	CONFIE
TO LETO WITO LO TIME!	SAMTEC

DECIMALS **ANGLES** .XX: ±.01 [.3] .XXX: ±.005 [2° .XXXX: ±.0020 [.051]

PROPRIETARY NOTE OCUMENT CONTAINS INFORMATION DENTIAL AND PROPRIETARY TO SAMTEC, INC. AND SHALL NOT BE REPRODUCED OR TRANSFERRED TO OTHER DOCUMENTS OR DISCLOSED TO OTHERS OR USED FOR ANY PURPOSE OTHER THAN THAT WHICH IT WAS OBTAINED WITHOUT THE EXPRESSED WRITTEN

DO NOT SCALE DRAWING INSULATOR: LIQUID CRYSTAL POLYMER, COLOR: BLACK TERMINAL: PHOSPHOR BRONZE



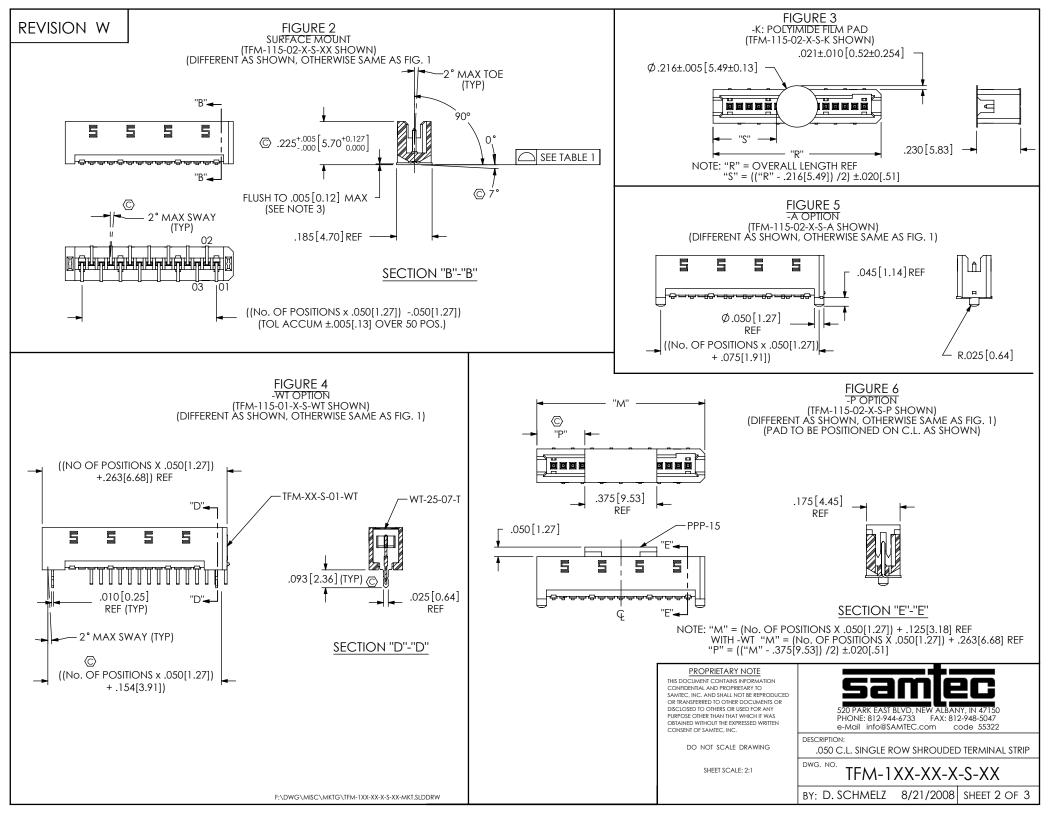
520 PARK EAST BLVD, NEW ALBANY, IN 47150 PHONE: 812-944-6733 FAX: 812-948-5047 e-Mail info@SAMTEC.com code 55322

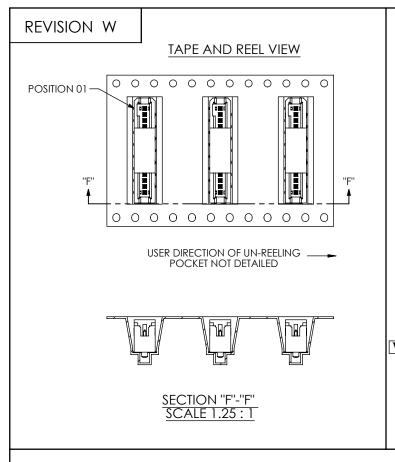
.050 C.L. SINGLE ROW SHROUDED TERMINAL STRIP

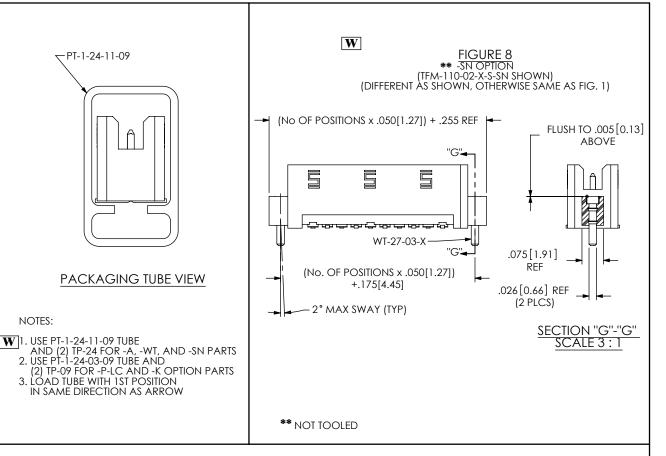
TFM-1XX-XX-X-S-XX

BY: D. SCHMELZ 8/21/2008 | SHEET 1 OF 3

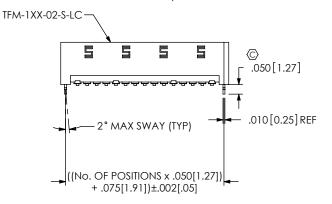
F:\DWG\MISC\MKTG\TFM-1XX-XX-X-S-XX-MKT.SIDDRV

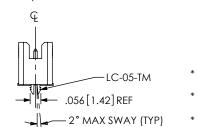












* INSPECT ONLY WHEN APPLICABLE WITH RESPECT TO ASSEMBLY OPTION

PROPRIETARY NOTE

THIS DOCUMENT CONTAINS INFORMATION CONIDENTIAL AND PROPRIETARY SAMTEC, INC. AND SHALL NOT BE REPRODUCED OR TRANSFERRED TO OTHER DOCUMENTS OR DISCLOSED TO OTHERS OR USED FOR ANY PURPOSE OTHER THAN THAT WHICH IT WAS OBTAINED WITHOUT THE EXPRESSED WRITTEN CONSENT OF SAMTEC, INC.

SHEET SCALE: 2:1

IPTION:

520 PARK EAST BLVD, NEW ALBANY, IN 47150 PHONE: 812-944-6733 FAX: 812-948-5047 e-Mail info@SAMTEC.com code 55322

DO NOT SCALE DRAWING DESCRIPTION OF O

.050 C.L. SINGLE ROW SHROUDED TERMINAL STRIP

TFM-1XX-XX-X-S-XX

BY: D. SCHMELZ 8/21/2008 SHEET 3 OF 3

F:\DWG\MISC\MKTG\TFM-1XX-XX-X-S-XX-MKT.SLDDRW